



Installation instructions for Rear Set Aprilia RS 660 (2021-), Part Nr. 506

Left side installation

Installation the left side with the shifter as shown in pic. 1 (OEM shifting) and pic. 2 (reverse shifting). If you decide to remove the side stand, you must replace it with a washer (Nr. 123201010) - can be ordered separately.





Right side installation


For installing the right side with brake lever (pedal), follow the steps in pic. 5 - 7.


Install the original brake sensor cover on to the sensor holder. Secure both screws (M5x16 and the original brake sensor cover screw) with Loctite 243.











PP Tuning Racing Parts, Jezeřany-Maršovice 328, 671 75 Loděnice, Czech Republic www.pptuning.eu

Thank you for purchasing our product. We wish you many happy miles without accidents.